Baker Hughes North American Rig Report for 3/30/2012

Total US

Total US rigs for 3/30/2012 were 1979

Up 11 compared to 3/23/2012

Up 203 compared to 4/1/2011

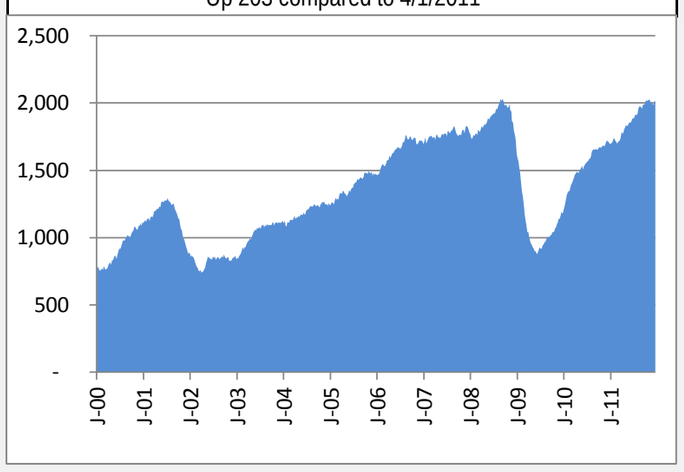

Total Canada

Total Canada rigs for 3/30/2012 were 256

Down 96 compared to 3/23/2012

Down 29 compared to 4/1/2011

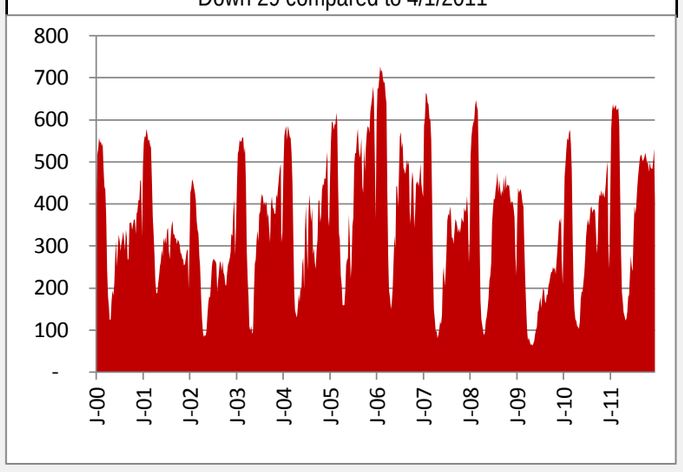

North America

North America rigs for 3/30/2012 were 2235

Down 85 compared to 3/23/2012

Up 174 compared to 4/1/2011

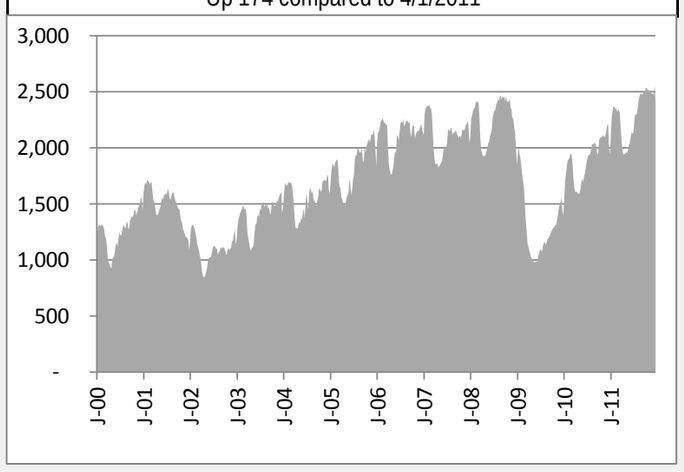

Total US Offshore

Total US Offshore rigs for 3/30/2012 were 46

Down 0 compared to 3/23/2012

Up 19 compared to 4/1/2011

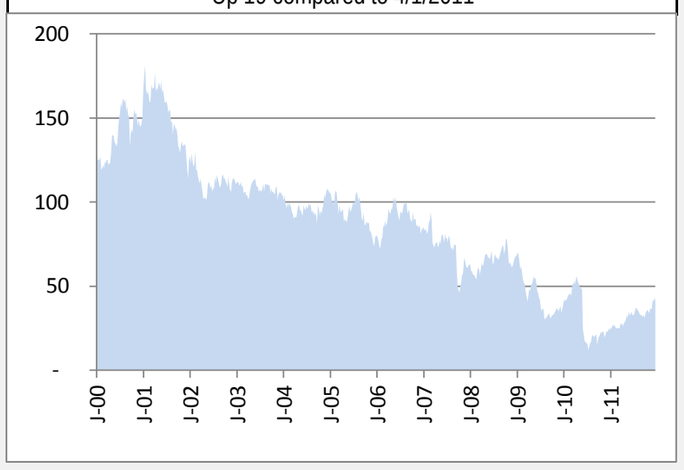

Total US Land

Total US Land rigs for 3/30/2012 were 1933

Up 11 compared to 3/23/2012

Up 184 compared to 4/1/2011

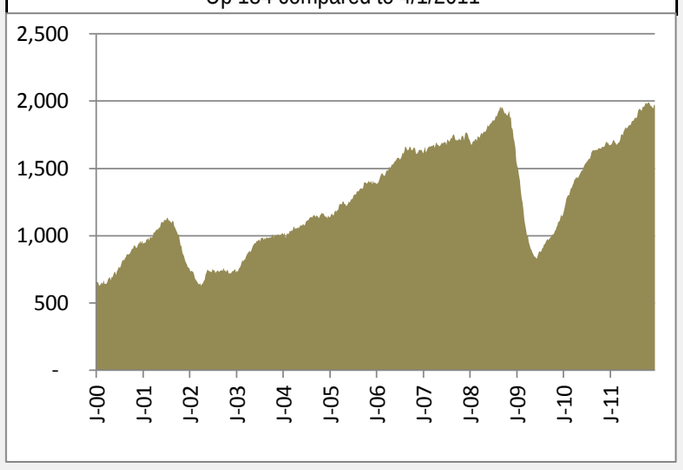

US Oil

US Oil rigs for 3/30/2012 were 1318

Up 5 compared to 3/23/2012

Up 441 compared to 4/1/2011

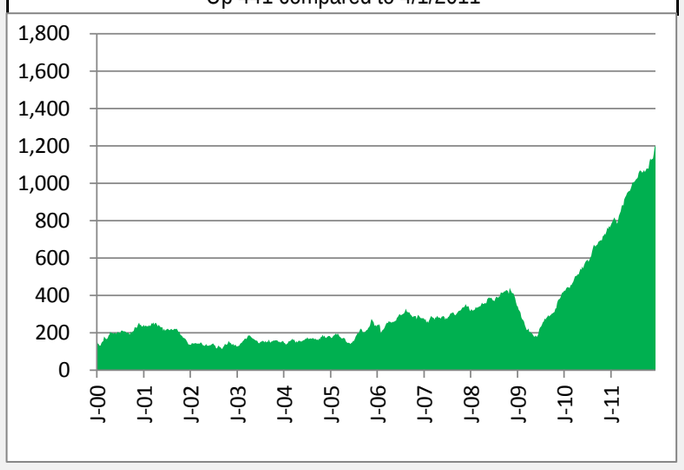

US Horizontal

US Horizontal rigs for 3/30/2012 were 1180

Up 6 compared to 3/23/2012

Up 163 compared to 4/1/2011

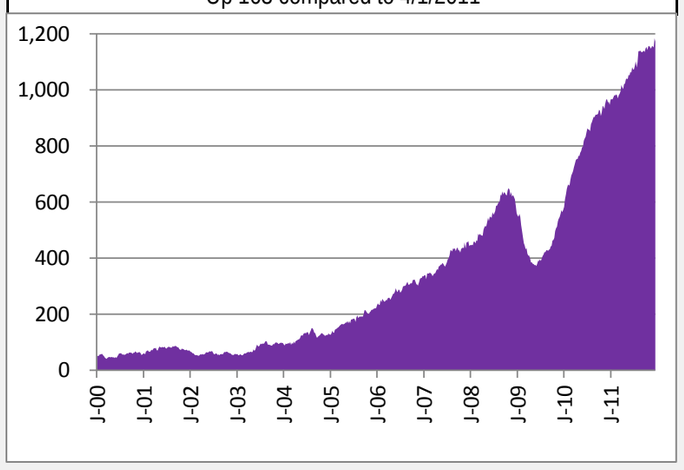

US Vertical

US Vertical rigs for 3/30/2012 were 566

Up 3 compared to 3/23/2012

Up 35 compared to 4/1/2011

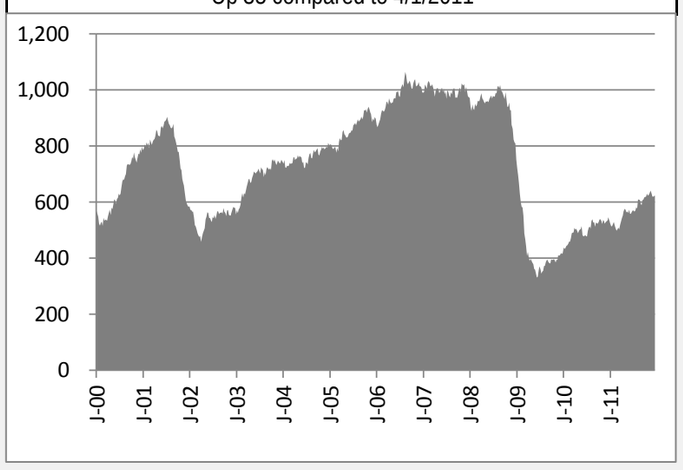

US Gas

US Gas rigs for 3/30/2012 were 658

Up 6 compared to 3/23/2012

Down 233 compared to 4/1/2011

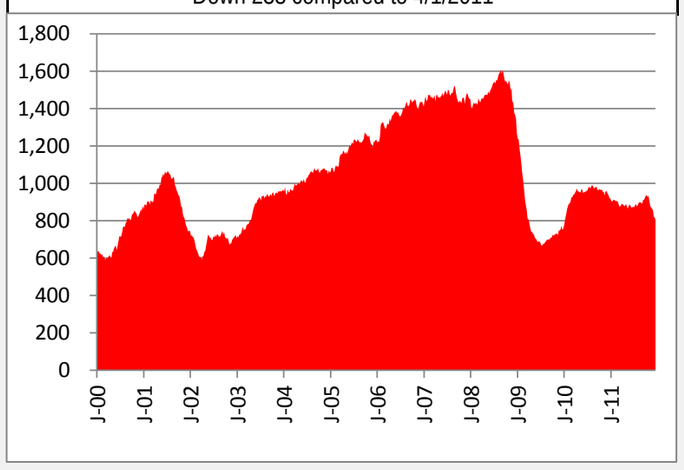

Texas

Texas rigs for 3/30/2012 were 922

Up 7 compared to 3/23/2012

Up 152 compared to 4/1/2011

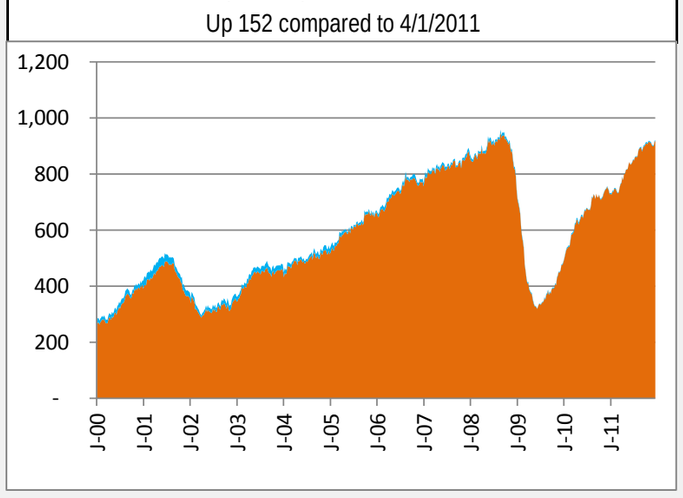

Louisiana

Louisiana rigs for 3/30/2012 were 137

Down 3 compared to 3/23/2012

Down 38 compared to 4/1/2011

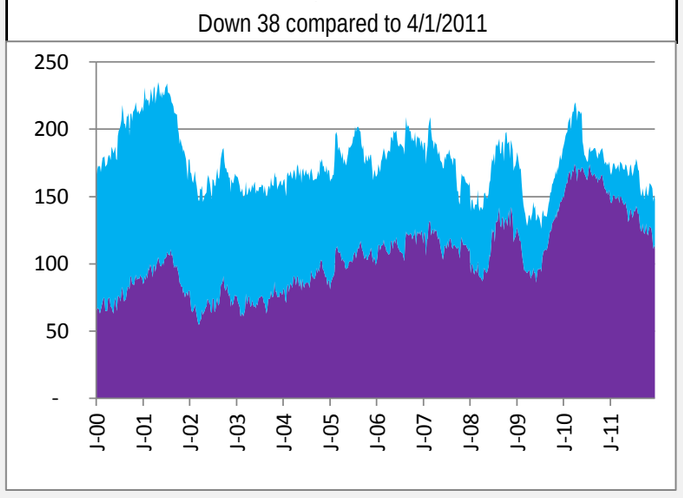

Oklahoma

Oklahoma rigs for 3/30/2012 were 198

Up 1 compared to 3/23/2012

Up 23 compared to 4/1/2011

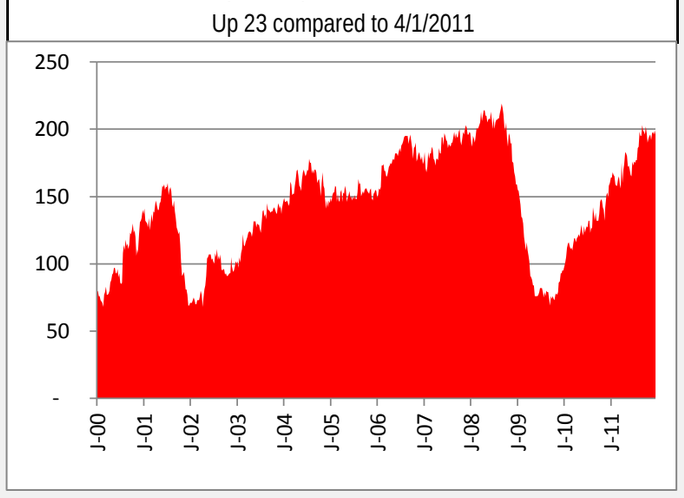

Baker Hughes North American Rig Report for 3/30/2012

Alaska

Alaska rigs for 3/30/2012 were 8
Up 2 compared to 3/23/2012
Up 2 compared to 4/1/2011

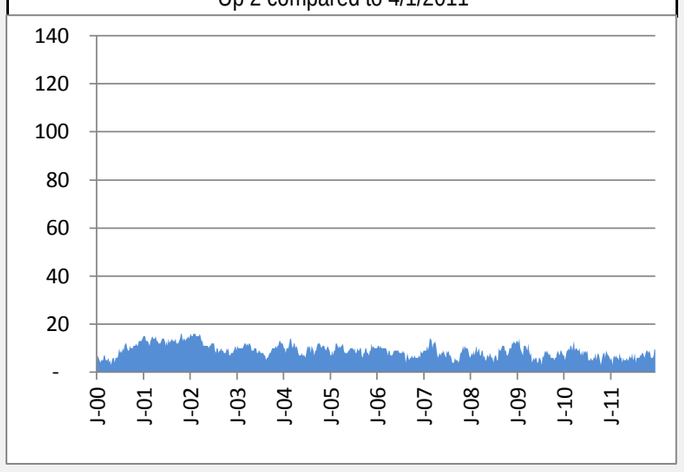

California

California rigs for 3/30/2012 were 45
Down 0 compared to 3/23/2012
Up 4 compared to 4/1/2011

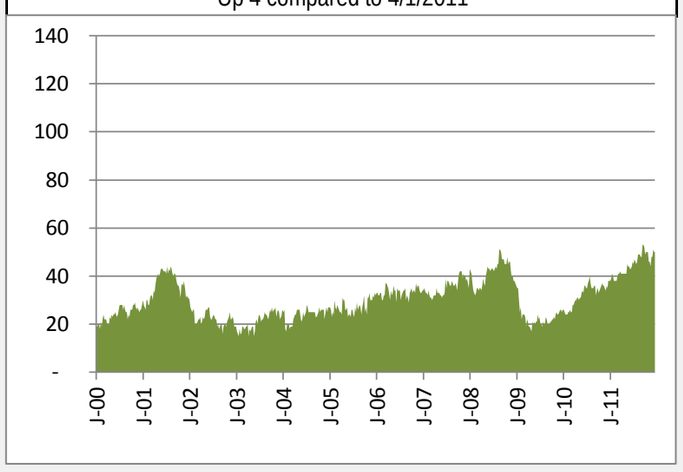

Colorado

Colorado rigs for 3/30/2012 were 66
Down 1 compared to 3/23/2012
Down 6 compared to 4/1/2011

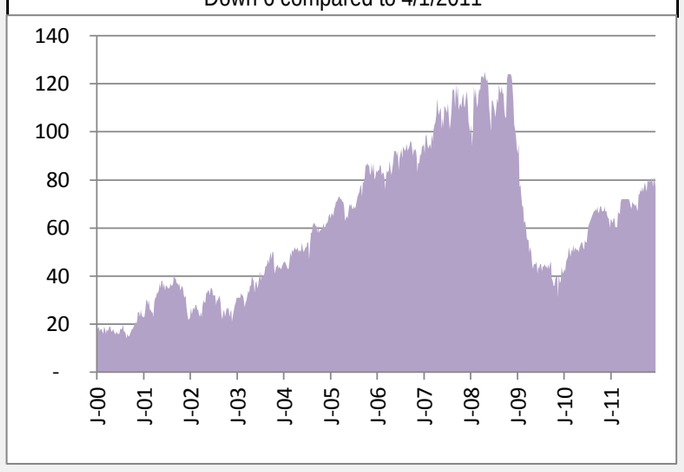

New Mexico

New Mexico rigs for 3/30/2012 were 83
Down 0 compared to 3/23/2012
Up 5 compared to 4/1/2011

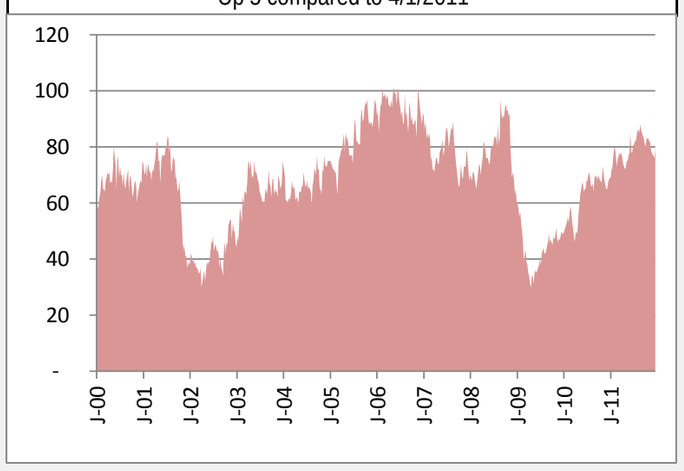

Wyoming

Wyoming rigs for 3/30/2012 were 41
Down 2 compared to 3/23/2012
Up 1 compared to 4/1/2011

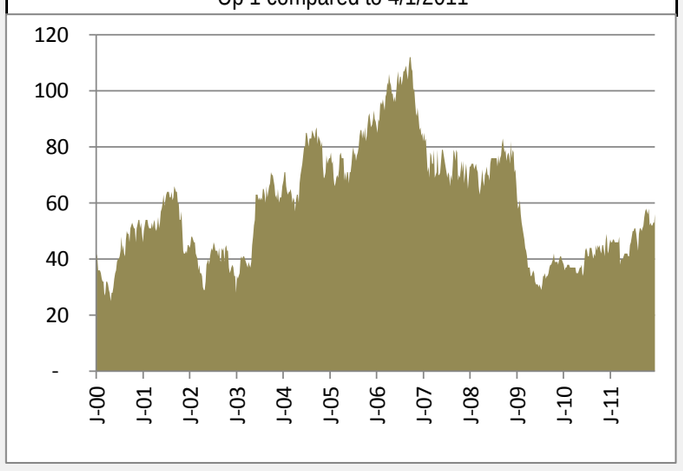

Pennsylvania

Pennsylvania rigs for 3/30/2012 were 100
Up 2 compared to 3/23/2012
Down 4 compared to 4/1/2011

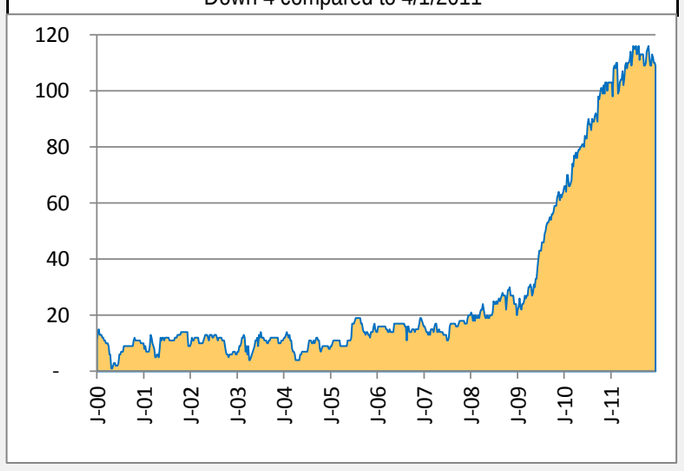

New York

New York rigs for 3/30/2012 were 0
Down 0 compared to 3/23/2012
Unchanged compared to 4/1/2011

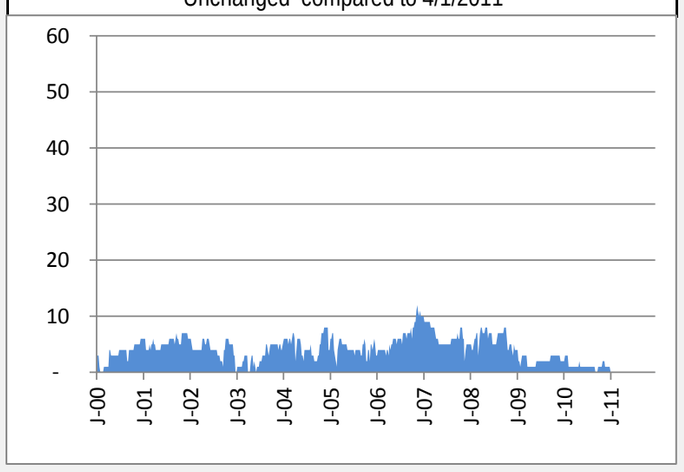

West Virginia

West Virginia rigs for 3/30/2012 were 28
Down 0 compared to 3/23/2012
Up 12 compared to 4/1/2011

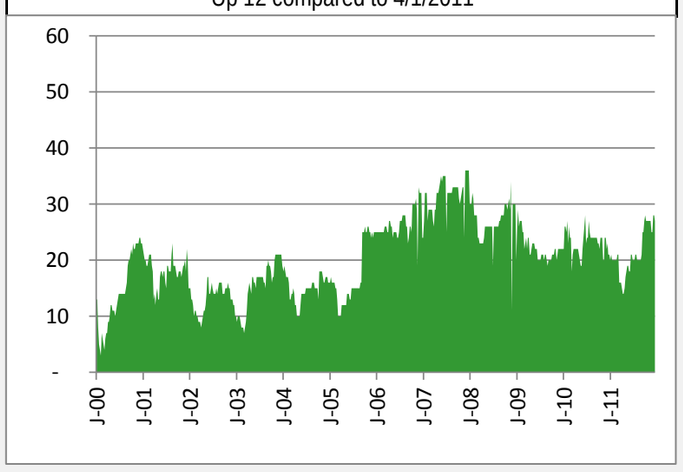

Utah

Utah rigs for 3/30/2012 were 40
Up 2 compared to 3/23/2012
Up 12 compared to 4/1/2011

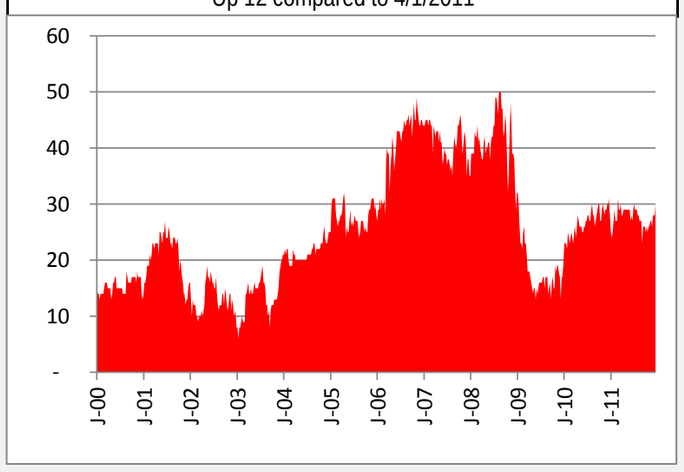

Kansas

Kansas rigs for 3/30/2012 were 32
Down 0 compared to 3/23/2012
Up 9 compared to 4/1/2011

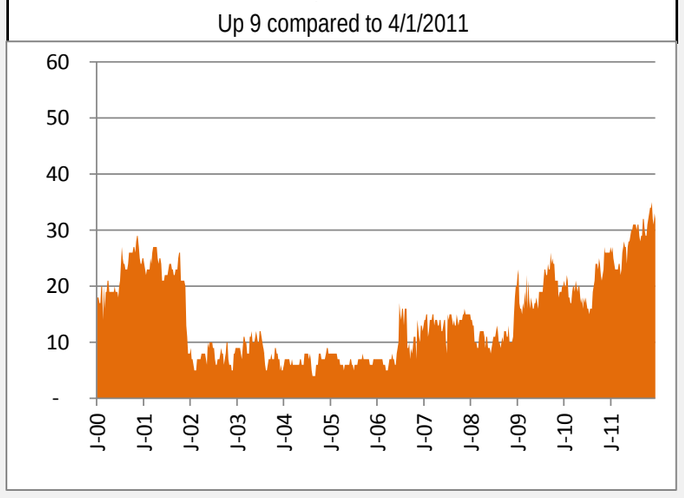

North Dakota
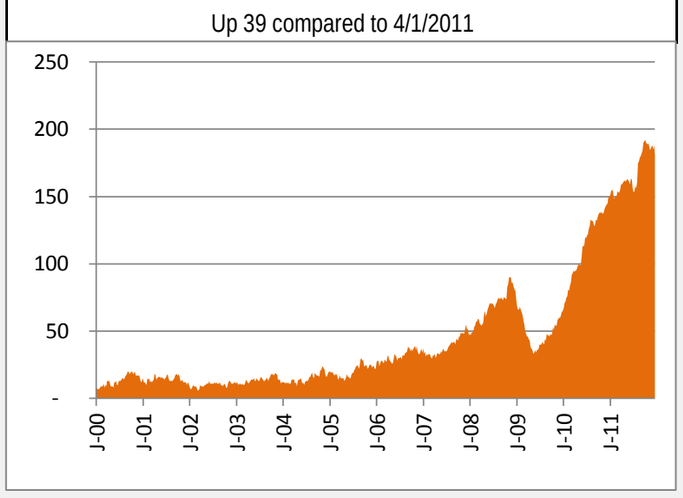
North Dakota rigs for 3/30/2012 were 198
Up 2 compared to 3/23/2012
Up 39 compared to 4/1/2011