Baker Hughes North American Rig Report for 2/17/2012

Total US

Total US rigs for 2/17/2012 were 1994

Up 5 compared to 2/10/2012

Up 281 compared to 2/18/2011

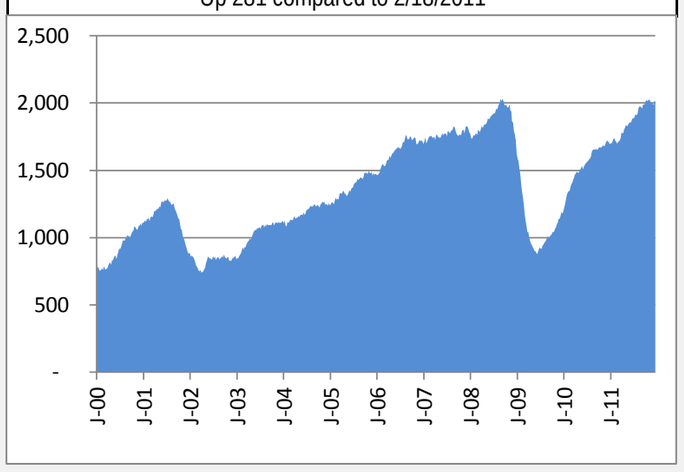

Total Canada

Total Canada rigs for 2/17/2012 were 705

Down 4 compared to 2/10/2012

Up 69 compared to 2/18/2011

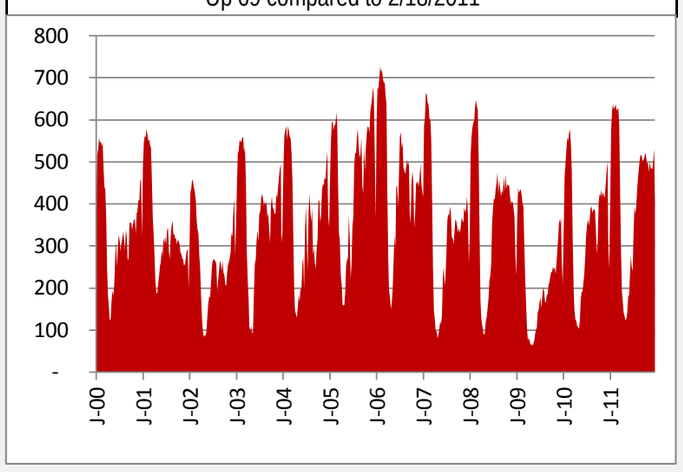

North America

North America rigs for 2/17/2012 were 2699

Up 1 compared to 2/10/2012

Up 350 compared to 2/18/2011

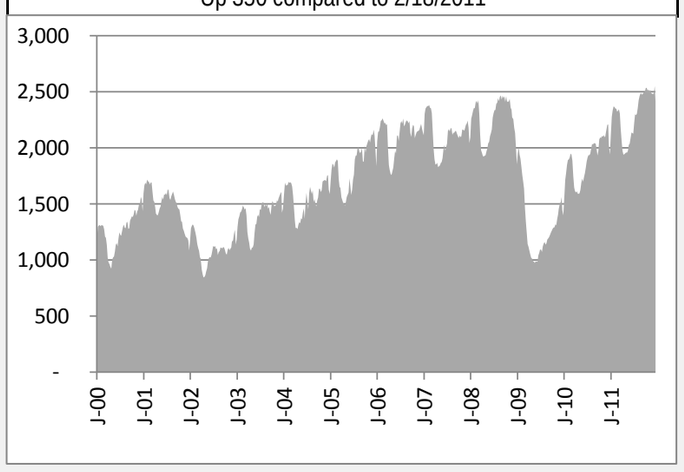

Total US Offshore

Total US Offshore rigs for 2/17/2012 were 41

Up 1 compared to 2/10/2012

Up 16 compared to 2/18/2011

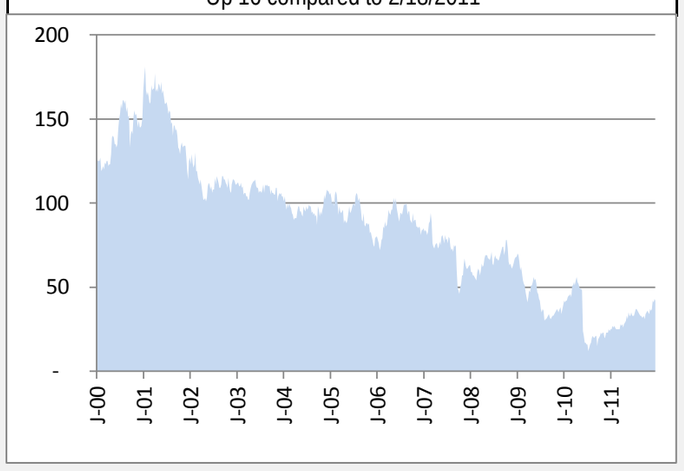

Total US Land

Total US Land rigs for 2/17/2012 were 1953

Up 4 compared to 2/10/2012

Up 265 compared to 2/18/2011

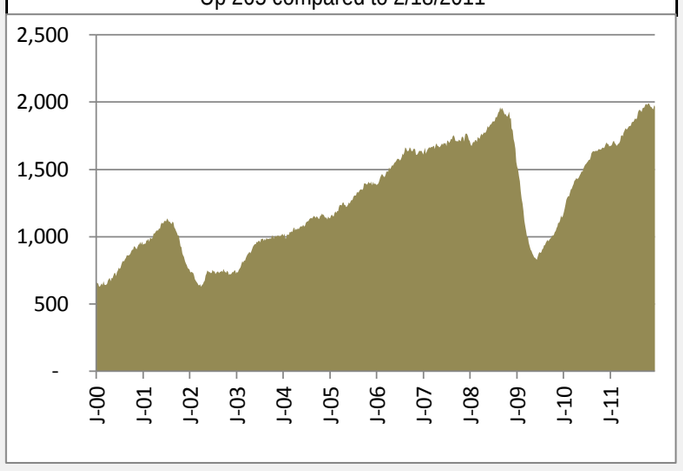

US Oil

US Oil rigs for 2/17/2012 were 1272

Up 9 compared to 2/10/2012

Up 474 compared to 2/18/2011

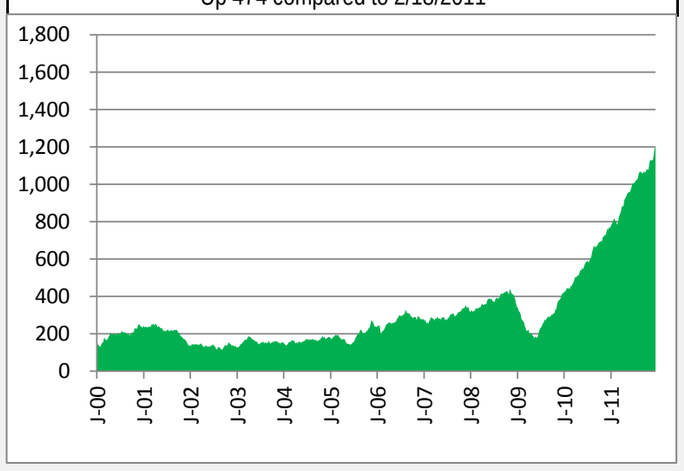

US Horizontal

US Horizontal rigs for 2/17/2012 were 1163

Down 8 compared to 2/10/2012

Up 179 compared to 2/18/2011

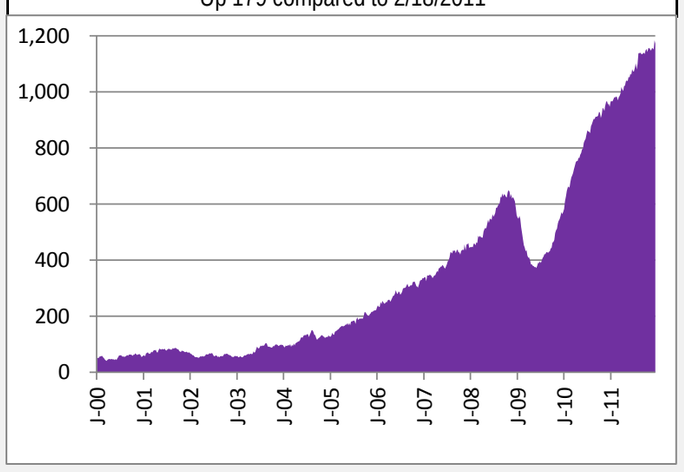

US Vertical

US Vertical rigs for 2/17/2012 were 615

Up 12 compared to 2/10/2012

Up 109 compared to 2/18/2011

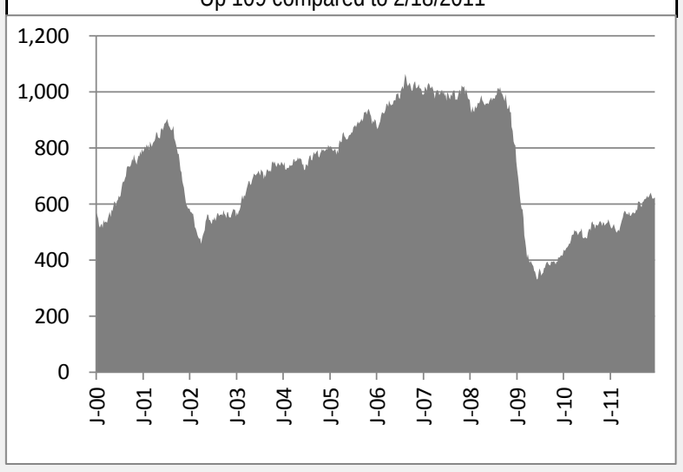

US Gas

US Gas rigs for 2/17/2012 were 716

Down 4 compared to 2/10/2012

Down 189 compared to 2/18/2011

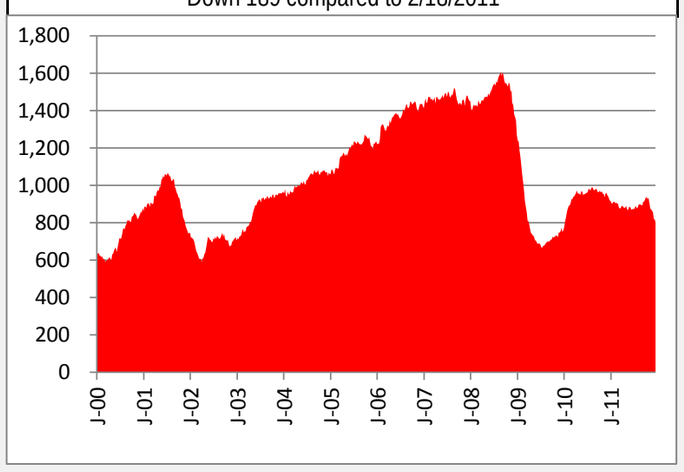

Texas

Texas rigs for 2/17/2012 were 914

Up 5 compared to 2/10/2012

Up 167 compared to 2/18/2011

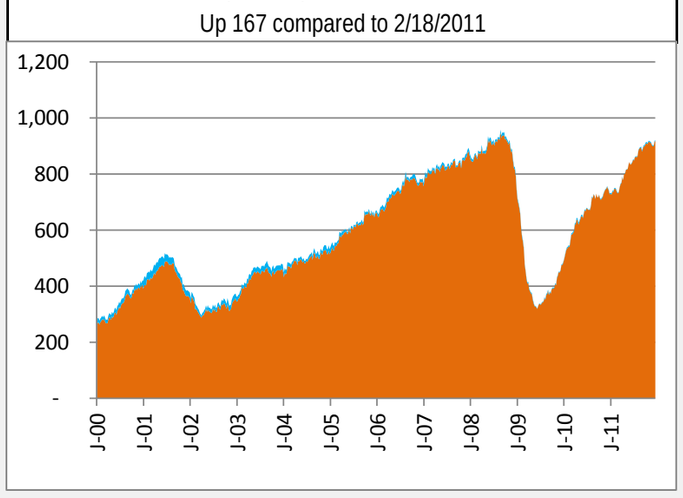

Louisiana

Louisiana rigs for 2/17/2012 were 138

Up 2 compared to 2/10/2012

Down 32 compared to 2/18/2011

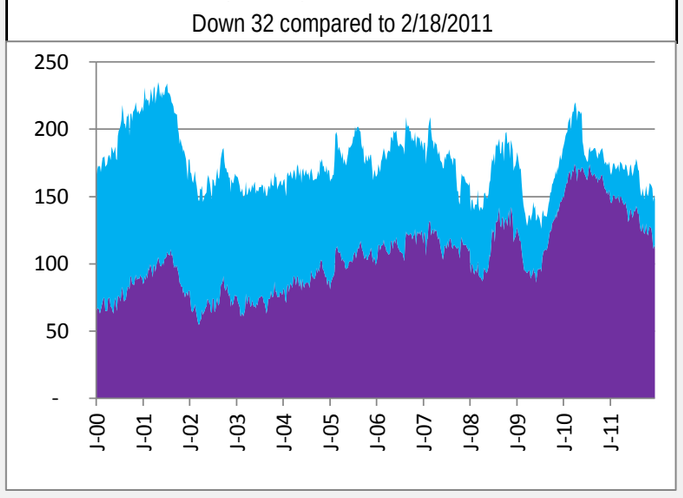

Oklahoma

Oklahoma rigs for 2/17/2012 were 208

Up 1 compared to 2/10/2012

Up 50 compared to 2/18/2011

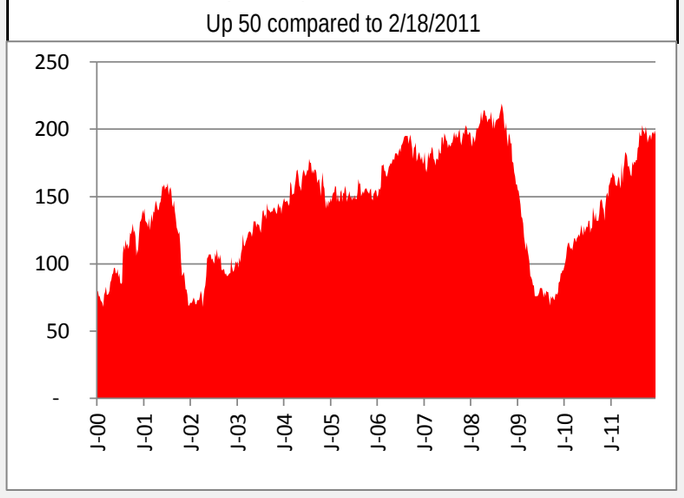

Baker Hughes North American Rig Report for 2/17/2012

Alaska

Alaska rigs for 2/17/2012 were 10
Up 1 compared to 2/10/2012
Up 3 compared to 2/18/2011

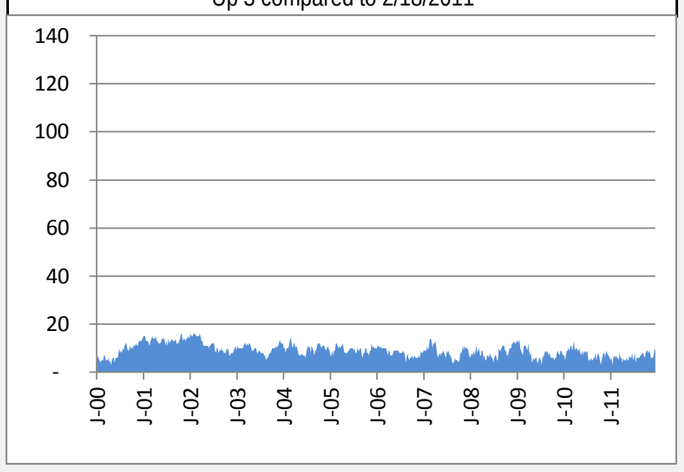

California

California rigs for 2/17/2012 were 43
Down 0 compared to 2/10/2012
Up 5 compared to 2/18/2011

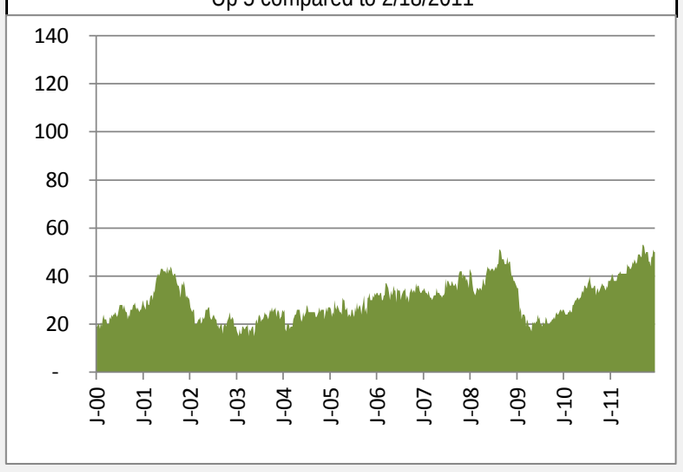

Colorado

Colorado rigs for 2/17/2012 were 69
Down 2 compared to 2/10/2012
Up 9 compared to 2/18/2011

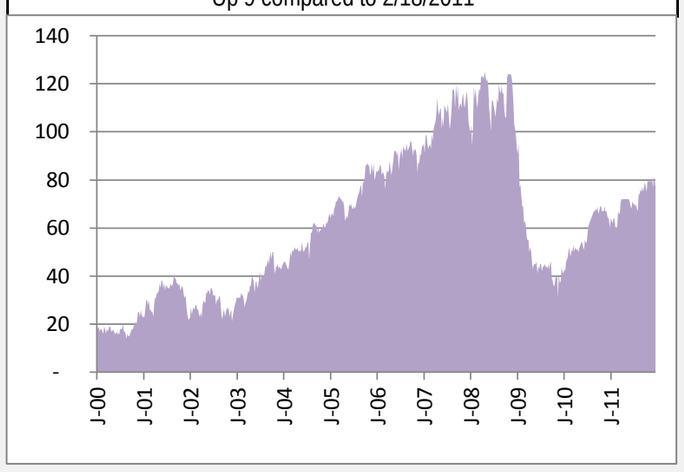

New Mexico

New Mexico rigs for 2/17/2012 were 83
Down 1 compared to 2/10/2012
Up 7 compared to 2/18/2011

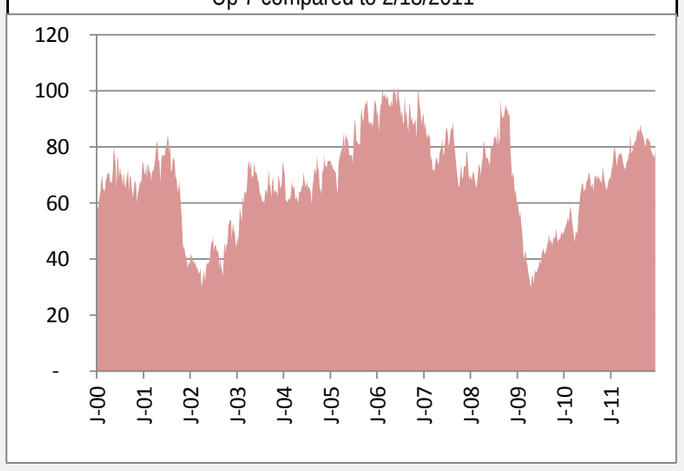

Wyoming

Wyoming rigs for 2/17/2012 were 49
Up 1 compared to 2/10/2012
Up 3 compared to 2/18/2011

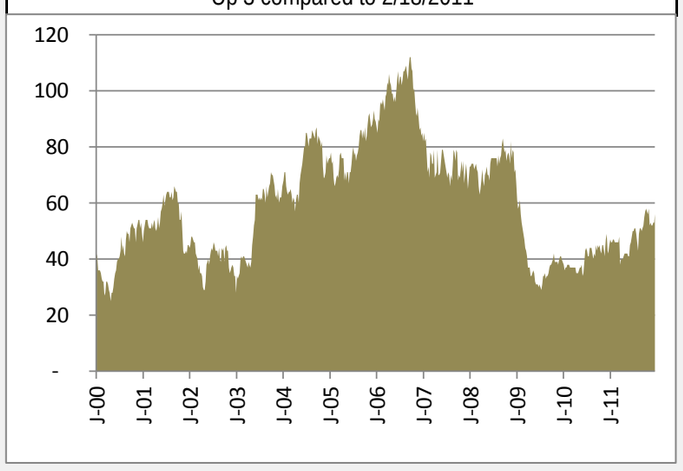

Pennsylvania

Pennsylvania rigs for 2/17/2012 were 108
Down 3 compared to 2/10/2012
Down 2 compared to 2/18/2011

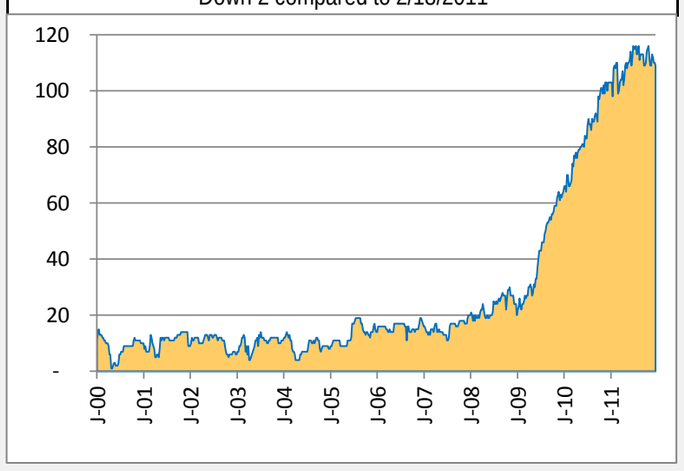

New York

New York rigs for 2/17/2012 were 0
Down 0 compared to 2/10/2012
Unchanged compared to 2/18/2011

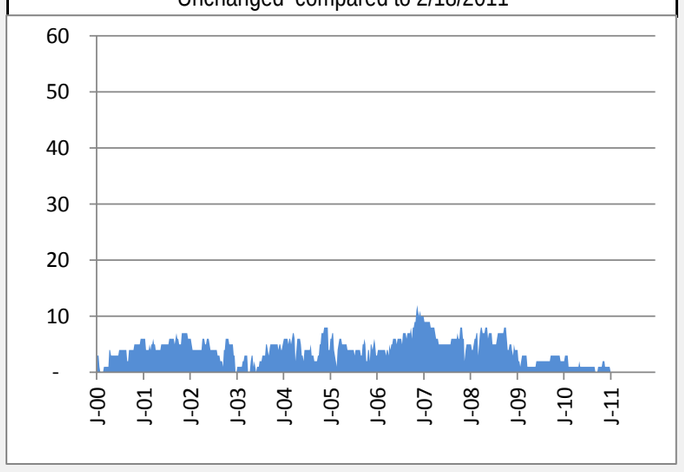

West Virginia

West Virginia rigs for 2/17/2012 were 29
Up 1 compared to 2/10/2012
Up 9 compared to 2/18/2011

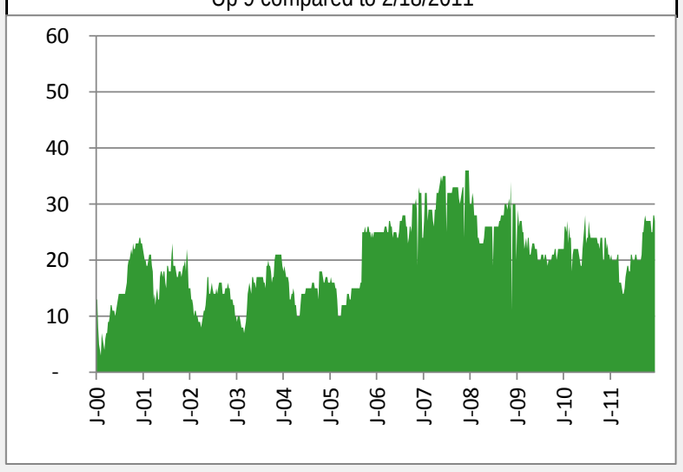

Utah

Utah rigs for 2/17/2012 were 35
Down 1 compared to 2/10/2012
Up 8 compared to 2/18/2011

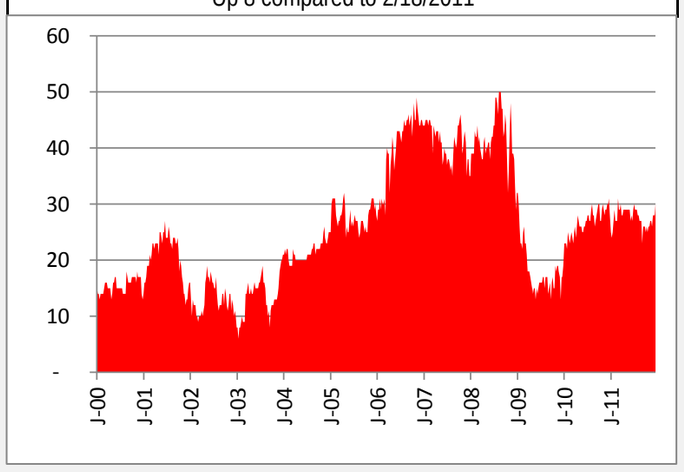

Kansas

Kansas rigs for 2/17/2012 were 34
Up 2 compared to 2/10/2012
Up 11 compared to 2/18/2011

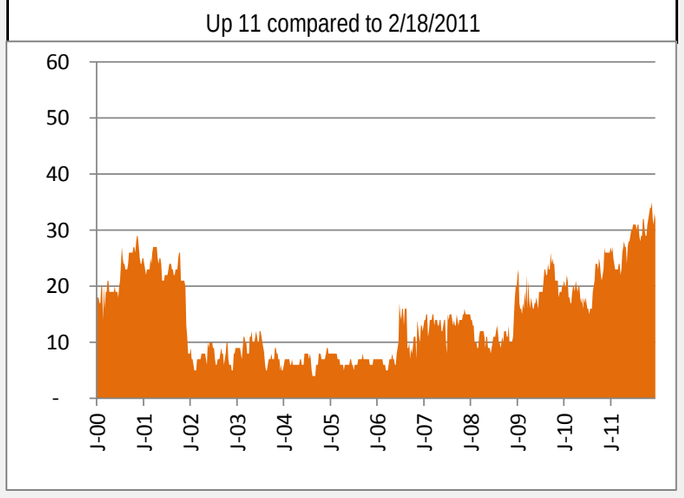

North Dakota
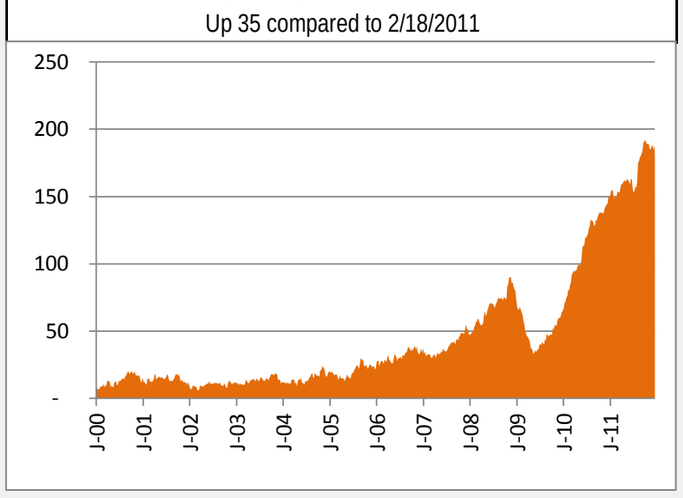
North Dakota rigs for 2/17/2012 were 185
Up 1 compared to 2/10/2012
Up 35 compared to 2/18/2011